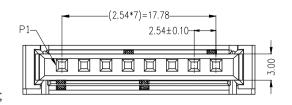
NOTES:

1.No.of Positions: 8 Pin

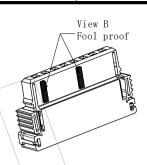
2. Withstand Voltage: 2000V AC; 🛦 3.Insulation Resistance: 1000MΩ Min;

4. Operation Temperature: −55 ℃ to +125 ℃; 5. Housing Material: PA46





→ 5.65±0.20 -



Fool proof diagram

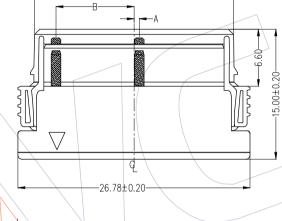
View A

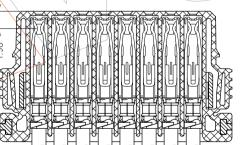
Fool proof

Ordering Information

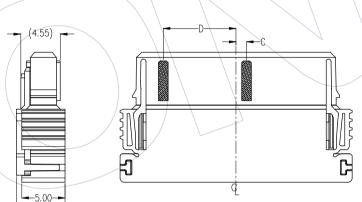
3915-S 08-1 C 00 G E X A 1

Color: B=BLACK U=BLUE G=GREEN R=RED





Terminal diagram



| DADE NO | COLOD | 防呆尺寸 | | | | | | |
|--------------------|-------|------|------|------|------|--|--|--|
| PART NO. | COLOR | A | В | С | D | | | |
| 3915-S08-1C00GEBA1 | BLACK | 0.6 | 9.0 | 1. 2 | 8. 4 | | | |
| 3915-S08-1C00GEUA1 | BLUE | 1.8 | 7.8 | 2. 4 | 7. 2 | | | |
| 3915-S08-1C00GEGA1 | GREEN | 3.0 | 6.6 | 3.6 | 6.0 | | | |
| 3915-S08-1C00GERA1 | RED | 4. 2 | 5. 4 | 4.8 | 4.8 | | | |

| | | | | | O | | | | | |
|-----|------------|----------------------------|-------|----------------|-------|---------|------------|--------------------------------------------------------------------------------------------------------------------------------------------------------------------------------------------------------------------------------------------------------------------------------------------------------------------------------------------------------------------------------------------------------------------------------------------------------------------------------------------------------------------------------------------------------------------------------------------------------------------------------------------------------------------------------------------------------------------------------------------------------------------------------------------------------------------------------------------------------------------------------------------------------------------------------------------------------------------------------------------------------------------------------------------------------------------------------------------------------------------------------------------------------------------------------------------------------------------------------------------------------------------------------------------------------------------------------------------------------------------------------------------------------------------------------------------------------------------------------------------------------------------------------------------------------------------------------------------------------------------------------------------------------------------------------------------------------------------------------------------------------------------------------------------------------------------------------------------------------------------------------------------------------------------------------------------------------------------------------------------------------------------------------------------------------------------------------------------------------------------------------|------------|---|
| | | | | OPER, | ATION | DRAW | DATE | SCALE | FIT | 1 |
| A2 | 2022/09/05 | Modified Withstand Voltage | | x.x | ±0.40 | GH | 2022/09/05 | UNIT | mm inch | ŀ |
| A1 | 2022/07/22 | Terminal Add Fool Proof | | | | CHECK | DATE | SIZE | Α4 | |
| Α0 | 2019/12/11 | NEW | | X.XXX Angle | ±0.15 | APPROVE | DATE | SHEET | 1/2 | L |
| REV | DATE | MODIFICATION DESCRIPTION | CHANG | | TOL | | 37112 | PROJ. | ♦ 母 | Ĺ |
| | | | | • | | • | | The state of the s | T | |

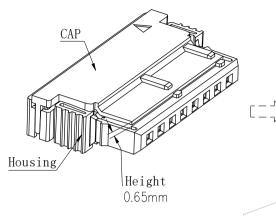
| | PART NO. |
|----|-----------------------------|
| L | 3915-S08-1C00GEXA1 |
| 1_ | TITLE: |
| | LSC Connector — Single Row |
| | Carlat Catara tama (O DINI) |

Socket Crimp type (8 PIN) Customer NO.

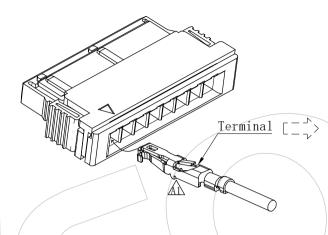
WCON-Dongguan WCON-Kunshan Tel: +86 769 85358920 Tel: +86 512 57468408 Fax: +86 769 85358915 Fax: +86 512 57468468 E-mail: sales@wcon.com E-mail: salesks@wcon.com



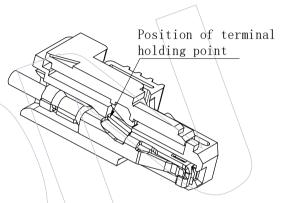
Instructions:



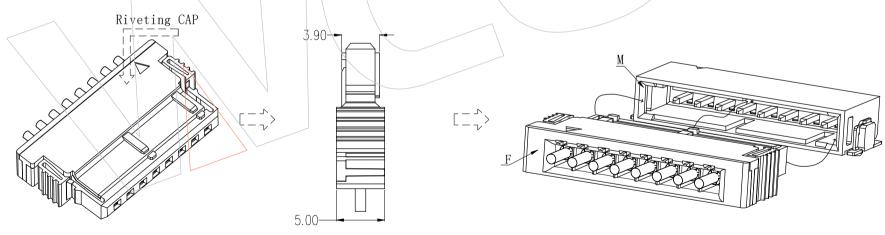
Cover loose mounted



Inserted Female Terminal



Internal structure diagram



Riveting diagram

Male/Female Mate

| | | | | OPERA | NOITA | DRAW | | SCALE | | PART NO. 3915-S08-1C00GEXA1 | | ON. |
|-----|------------|----------------------------|-------|----------------|-------|----------|------------|-------|------------|----------------------------------|----------------------------------------------------------|----------------------------|
| A2 | 2022/09/05 | Modified Withstand Voltage | | X.X | ±0.40 | | 2022/09/05 | UNIT | mm inch | | | |
| A1 | 2022/07/22 | Terminal Add Fool Proof | | | | CHECK | DATE | SIZE | Α4 | LSC Connector — Single Row | WCON-Dongguan | w.wcon.com WCON-Kunshan |
| Α0 | 2019/12/11 | NEW | | X.XXX Angle | ±0.15 | APPROVE | DATE | SHEET | 2/2 | | Tel: +86 769 85358920 1 | Tel: +86 512 57468408 |
| REV | DATE | MODIFICATION DESCRIPTION | CHANG | 5 | ± 3° | ALLIKOVE | | PROJ. | ⊕ □ | Customer NO. | Fax: +86 769 85358915 F E-mail: sales@wcon.com E | |
| | | | | | | | | | | | - | 1 |